

Join at slido.com #PCC2024



Click **Present with Slido** or install our <u>Chrome extension</u> to display joining instructions for participants while presenting.

Session Takeaways

- 1. Learning the importance of the front desk and best practices.
- 2. Reviewing Front Desk Practices in detail





Session Goals

- Great customer service
- Generate clean claims from a demographics standpoint
- Increase time of service payments
- Reduce the amount of collections after the visit
- Stay busy!







Are you using your waiting area?



Click **Present with Slido** or install our <u>Chrome extension</u> to activate this poll while presenting.

First impressions count

- Keep the front desk neat and tidy
- If you have a partition, don't cover it all up with announcements and paper





Greet patients immediately

 Work as a team, help each other with overflow for seamless interactions











Who answers the phones at your office?



i Click **Present with Slido** or install our <u>Chrome extension</u> to activate this poll while presenting.

Phones

Move phone triage away from the front desk.

This allows the front desk to focus on verifying:

- Demographics
- Insurance
- Collecting copays / past due balances





Phones

 Use your phone system to appropriately route calls

For staff on phones, use a cordless

headset







Answering Telephones

- Instead of
 - "Pediatric Associates, hold please."
- Try:
 - "Thank you for calling Pediatric Associates, this is Fred, how may I help you?"





Discuss significant billing issues in private

 Have at least one billing staff with an office near the front

Do not discuss other families (patients, parents, community) at the front desk





Pre-Visit

The processes used *prior* to when a patient comes in will impact the quality of your claims, increase TOS payments, and help reduce the amount of collections needed.

In short the Front End functions *drive* the revenue cycle.





Pre-Visit

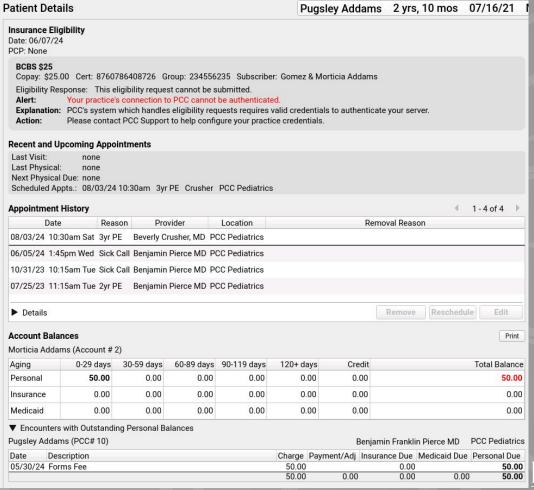
What happens before the patient arrives?

- Scheduling
- Appointment Verification
- Eligibility Verification
- Billing Department Prep





Pre-Visit Scheduling







Pre-Visit Scheduling

Patient Details allows users to:

- Review current and past appointments
- Verify and/or Update
 - Demographics
 - Insurance check eligibility
- Review copay and personal balance





Pre-Visit Scheduling

New Patient Process

- Who collects insurance information over the phone?
 - Pre-Check-In allows them to upload their insurance card
- Use Patient Details in the Appointment Book to add/edit policy information and check eligibility!
- Always remind them to bring their insurance card and anticipated copay





Pre-Visit Appt Verification

Manual reminders vs Automated reminders

- Are they Millennials or Baby Boomers?
 - Meet your families where they are, not where you or your providers are
 - Is a family a frequent no show?
 - Call them the day before and the day of to remind them and/or use Send Text in the EHR.





Pre-Visit Appt Verification

What to verify during reminder calls

- Date, time, location, and visit reason (automated or manual calls)
- Insurance plan, subscriber, start/end dates (manual calls)





Pre-Visit Appt Verification

Remind them:

- Bring your insurance card(s)
- Expected copay per their insurance coverage
- Payment for personal balances
 - They can pay via the portal and Patient Pre-Checkin - contactless!





Pre-Visit Eligibility

PCC's Insurance Eligibility program

- Auto eligibility overnight, all active plans.
- Update policy information as needed, especially copays! Don't just accept "Active".
- Use notes for the front desk to see at patient check in, these will appear in the EHR check in process.







Are you using Patient Pre-Check-In?



i Click **Present with Slido** or install our <u>Chrome extension</u> to activate this poll while presenting.

Pre-Visit Patient Pre-Checkin

Get parents/guardians on the portal!

- Currently the portal user linked to the Billing Account is the only one who can access Patient Pre-Checkin
- Make sure they know about Pre-Checkin. How?
 Flyers in the office, your web page, appointment vérification, broadcast messages





Pre-Visit Billing Prep

Train the front desk to understand

- Basic information about patient insurance plans
- Which insurance plans you do NOT accept
- Your financial policy
- Outstanding balances







Does your practice do a daily huddle?



① Click **Present with Slido** or install our <u>Chrome extension</u> to activate this poll while presenting.

Pre-Visit Billing Prep

Have a daily huddle between the front desk and billing staff to discuss appointments that day

- Explain outstanding balances
- Insurance issues
- Anything else?







For those with a front desk/billing huddle, when do you have your huddle?



Click **Present with Slido** or install our <u>Chrome extension</u> to activate this poll while presenting.



For those with a front desk/billing huddle, what do you discuss?



① Click **Present with Slido** or install our <u>Chrome extension</u> to activate this poll while presenting.

Pre-Visit Billing Prep

Create a guide to educate patients about insurance responsibility

- Make sure the front desk staff knows so they can answer questions
- Publish it on your website
- Ask the PCC Community for suggestions





Same Day Visit

Scheduling

- Verification: Phone number!
- Reminders: Ins card, copay, personal balance

Eligibility

- Real time with eligibility if possible
- Check online/via phone as needed





Day of Visit

- Patient Check-in
- Posting Charges
- Clean claims





Day of Visit Patient Check-in

Why do Patient Check In?

"Financial problems can be directly related to billing errors that could have been avoided simply by reviewing information. Errors can cause delayed payment, costly fines, and lost revenue if not caught." (Wilson, Judy A. (2016) [1].







How does your practice check in patients?



Click **Present with Slido** or install our <u>Chrome extension</u> to activate this poll while presenting.

Day of Visit Patient Check-in







Day of Visit Patient Check-in

It's like the medical summary screen and demographics - add any chart wide components you like or change their order.





Next





Day of Visit Demographics

Update demographics

- Has anything changed?
 - If your front desk asks this, retrain them.
- o Instead:
 - Would you please verify your address?
 - What's the best number at which to reach you?
 - Do you prefer emails, texts, or both?





slido



When are you adding portal users?



Click **Present with Slido** or install our <u>Chrome extension</u> to activate this poll while presenting.

Day of Visit Portal Users

Make sure the billing account is linked to the appropriate portal user so Patient Pre-Check-in works.

Home and Billing Account's Portal User

Name: Splinter Rat (Guardian)

Sign In: 802-598-3246 Portal Notifications: 802-598-3246

Balances: Splinter Rat (Account # 13)

Unlink

Manage

Last Login: 06/04/24 2:19pm

Identity Verification: Verified

Unread Messages: 0
Unviewed Documents: 0





Day of Visit Portal Users

Manage the rest of your portal users during the check in process.

Patient Portal Users

Name: Splinter Rat (Guardian)

Sign In: 802-598-3246 Portal Notifications: 802-598-3246

Balances: Splinter Rat (Account # 13)

Add Portal User

Last Login: 06/04/24 2:19pm

Identity Verification: Verified

Unread Messages: 0 Unviewed Documents: 0





Manage

Day of Visit Policies

Verify insurance information

- Do not just look at the insurance name
- Review all details
 - Has the policy holder, ID number, or copay changed?
- Is the relationship still accurate?





Day of Visit Personal Balances

Morticia Addams (Account #2)

| Aging | 0-29 days | 30-59 days | 60-89 days | 90-119 days | 120+ days | Credit | Total Balance |
|-----------|-----------|------------|------------|-------------|-----------|--------|---------------|
| Personal | 50.00 | 0.00 | 0.00 | 0.00 | 0.00 | 0.00 | 50.00 |
| Insurance | 0.00 | 0.00 | 0.00 | 0.00 | 0.00 | 0.00 | 0.00 |
| Medicaid | 0.00 | 0.00 | 0.00 | 0.00 | 0.00 | 0.00 | 0.00 |

Encounters with Outstanding Personal Balances

Click on Encounters and get...





Day of Visit Personal Balance

Morticia Addams (Account # 2)

| Aging | 0-29 days | 30-59 days | 60-89 days | 90-119 days | 120+ days | Credit | Total Balance |
|-----------|-----------|------------|------------|-------------|-----------|--------|---------------|
| Personal | 50.00 | 0.00 | 0.00 | 0.00 | 0.00 | 0.00 | 50.00 |
| Insurance | 0.00 | 0.00 | 0.00 | 0.00 | 0.00 | 0.00 | 0.00 |
| Medicaid | 0.00 | 0.00 | 0.00 | 0.00 | 0.00 | 0.00 | 0.00 |

▼ Encounters with Outstanding Personal Balances

Pugsley Addams (PCC# 10)

Benjamin Franklin Pierce MD PCC Pediatrics

| Date | Description | Charge | Payment/Adj | Insurance Due | Medicaid Due | Personal Due |
|----------|-------------|--------|-------------|---------------|--------------|--------------|
| 05/30/24 | Forms Fee | 50.00 | | 0.00 | | 50.00 |
| | | 50.00 | 0.00 | 0.00 | 0.00 | 50.00 |





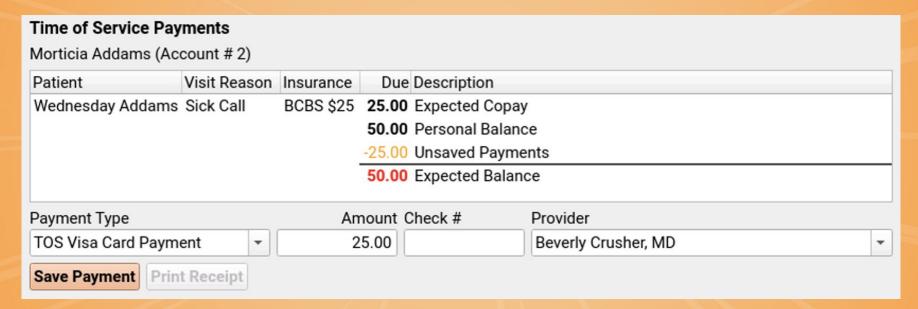
Day of Visit TOS Payments

| Time of Service Pay | ments | | | | | | | |
|---|-----------------------|-----------|------------------------|----------------|---------------------|---|--|--|
| Morticia Addams (Ac | count # 2) | | | | | | | |
| Patient | Visit Reason | Insurance | Due | ue Description | | | | |
| Wednesday Addams Sick Call BCBS \$25 25.00 Expected Copay | | | | | | | | |
| 50.00 Personal Balance | | | | | | | | |
| | 0.00 Unsaved Payments | | | | | | | |
| | | | 75.00 | Expected Ba | lance | | | |
| Payment Type A | | An | nount Check # Provider | | | | | |
| | - | | 0.00 | | Beverly Crusher, MD | - | | |
| Save Payment Prin | t Receipt | | | | | | | |





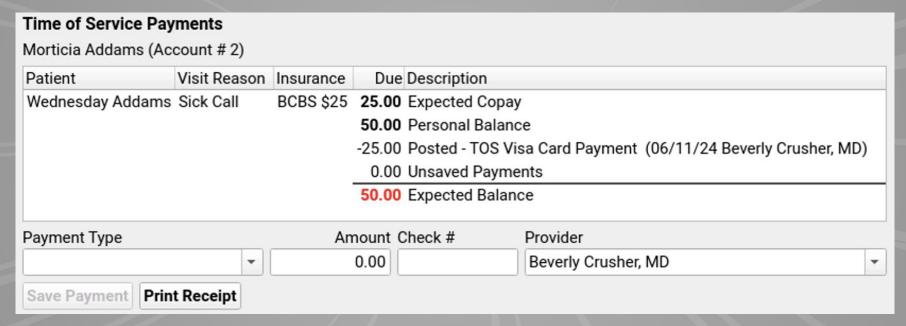
Day of Visit TOS Payments







Day of Visit TOS Payments







Day of Visit Copays

Collect the proper copay amount

• Is this a well or sick visit?

Collect any personal balance

- "How will you be paying your copay (and/or balance) today?"
 - Not "Do you want to pay..." or "Did you know..."





Day of Visit Copays

High deductible plans and HSA accounts

- What should the front desk collect at time of service?
- Make sure this is part of your financial policy or even better, keep CCOF





slido



Does your practice have a Credit Card of File (CCOF) policy?



① Click **Present with Slido** or install our <u>Chrome extension</u> to activate this poll while presenting.

Day of Visit Copays

Credit card on file (CCOF)

- Get authorization from the patient to charge their credit card for outstanding balances.
 - This should be part of your financial policy
- Use a secure web service





Day of Visit Copays

Have the front desk staff track payments not made and *why* it was not collected.

- Use this to train the front desk on how to respond to patients not willing to pay
- Consider a billing fee if a copay is not paid at the time of service





- Schedule next appointment
- Missed appointments
- Account for all visits
- Proving Out





Schedule next appointment

 Make sure your schedule is out at least 6 months so you can schedule younger children easily, 1 year is better, 13 months ideal!





Schedule well visits

- The front desk should know your well visit schedule
- They should focus on scheduling well visits





Schedule well visits

 They need to know where to find the next physical due date

Recent and Upcoming Appointments

Last Visit: 02/15/23 (9d ago) Pierce

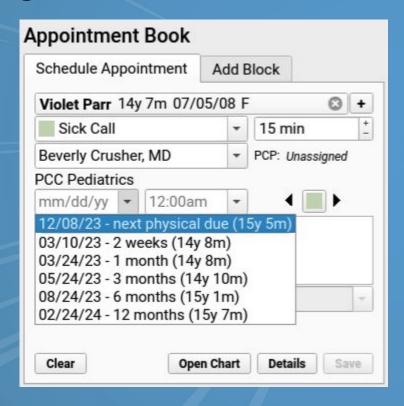
Dx: Well child visit

Last Physical: 12/01/22 (2m 3w ago)

Next Physical Due: 12/08/23 Scheduled Appts.: none







Find it easily when scheduling!





Track missed appointments

- Do you charge a missed appointment fee?
 - Is it the same for a sick visit vs a well visit?
 - Do you know this does not keep people from missing appointments?





Track missed appointments

- Make sure this is part of your financial policy and the front desk knows it
- Does someone call the patient to reschedule?





Account for All Visits

 Make sure at the end of the day all of the appointments have been checked in and verify there is nobody left on the Schedule tab





Proving Out / Payment Reconciliation

- Each person that takes money needs to prove out
 - The "Payment Reconciliation Report" in the EHR can be run by user, customized, saved, even scheduled.
- Any payments they have must match what they posted in the computer before they leave





Payment reconciliation

- Each front desk staff should have their own money drawer
 - O How do you know who made a mistake otherwise?
- Do not keep the money where it is easily accessible from the other side of the front desk





Keep Them Busy

There should be no down time at the front desk

- If things slow down, have them work on recall lists
 - Call patients overdue for well visits, Asthma check-ups, ADHD checkups, flu shots, etc.
 - Incentivize projects/great performance





Oversight

- Track how much recall they are doing
- Track copay collection rates
- Track collections for past due balances
- Track Phone Note KPIs
- Track Patient Portal KPIs
- Set goals and reward staff for achievements





Review

- Goals for the front desk
- Customer service
- Telephones
- Keep them busy
- Oversight





Reference List

1. Wilson, Judy A. (2016, April). Conquer common billing errors. *Healthcare Business Monthly*, 26.





What Questions Do You Have?



