Take Control With Reports

Tim Proctor Maria Horn July 17, 2014 8:30-11:45 am



Goals

- Help you get familiar with PCC's reporting tools
- Where to find reports
- What the reports mean
- How to leverage reports for the good of your practice

Agenda

- 8:30 10:15 Practice Oversight Reports and Dashboard presentation
- 10:15 10:30 Q&A Session
- 10:30 10:45 Break
- 10:45 11:45 Practice Session

Primary Oversight Goal

To ensure that the practice is functioning and running well so that the primary mission of providing excellent patient care happens seamlessly.



Financial & Operational Oversight Reports



Daily Reports

- Collection Worksheet for Appointments
- dailycheck
- daysheet
- deposit
- srs Payment Reports
- ecsreports
- erareports

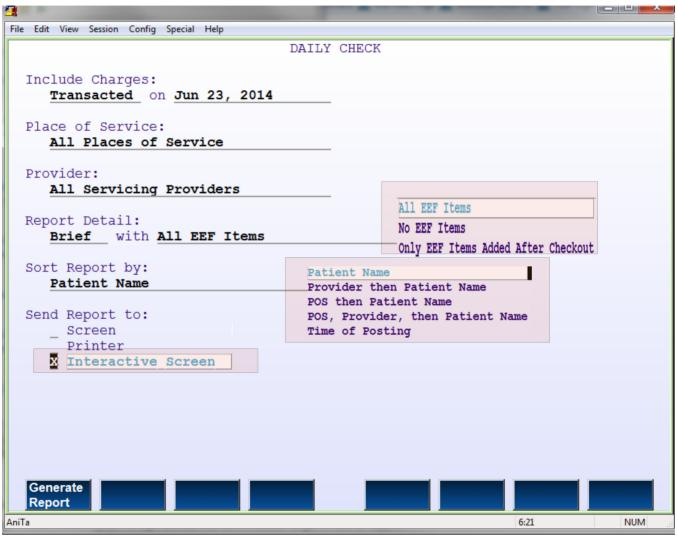


Collection Worksheet for Appointments

		ce: Edward V. Cla Patient Name				e: Pediatric Ass Comments			l Owed Total	Collected Init
06/30/14	2:00pm	Bell, Byron P	 	\$ 79.93	 					
06/30/14	2:20pm	Bell, Cameron C	 	\$ 79.93	 					
06/30/14	3:00pm	Medeiros, Logan		\$ 49.96						
06/30/14	4:00pm	Novo, Jacob J		\$ 30.00						



dailycheck





Interactive dailycheck

DAILYCHECK INTERACTIVE SCREEN Use the PqUp and PqDn keys to scroll through this information. DAILY TRANSACTION LOG FOR CHARGES POSTED ON 06/26/14 ALL PLACES OF SERVICE PROVIDER: M REPORT DETAIL: Brief, All EEF Items SORT ORDER: Time of posting PRV PROCEDURE DIAGNOSIS COPAY INSURANCE AMOUNT PATIENT: Jackson Brown (14 yrs, 6 mos 12/17/99 M) POS: Allergy DATE: 06/25/14 RemovalForeign/Skin Foreign Body Skin/S Bfed25 300.00 25.00 300.00 25.00 TOTAL ELECTRONIC ENCOUNTER FORM PROCEDURES DIAGNOSES RemovalForeign/Skin Foreign Body Skin/Soft Tissue WorkWith Show Next Previous Bop To MoreInfo MoreInfo **Entry Pattern** Match Match Top



Dates in Partner

Which date do you use and why?

- Transaction date
 - Date of Service
 - Date of Deposit/EFT/Check
- Posting date
 - Date of entry of charges, payments, or adjustments into Partner

daysheet

	_
File Edit View Session Config Special Help	
DAY SHEETS	Page 1 of 1
For Posting Dates from: 06/25/14 to 06/25/14	
Send report to: Printer Report Width: Wide X Screen X Narrow	
Totals Only? No All Providers? Yes All Users? Yes All Locations? Yes Narrow: Show patient names? No Omit relinks? No Sort By	
2	
Restricted to Transaction Dates from: to	
Generate Report	
AniTa 33:3	NUM

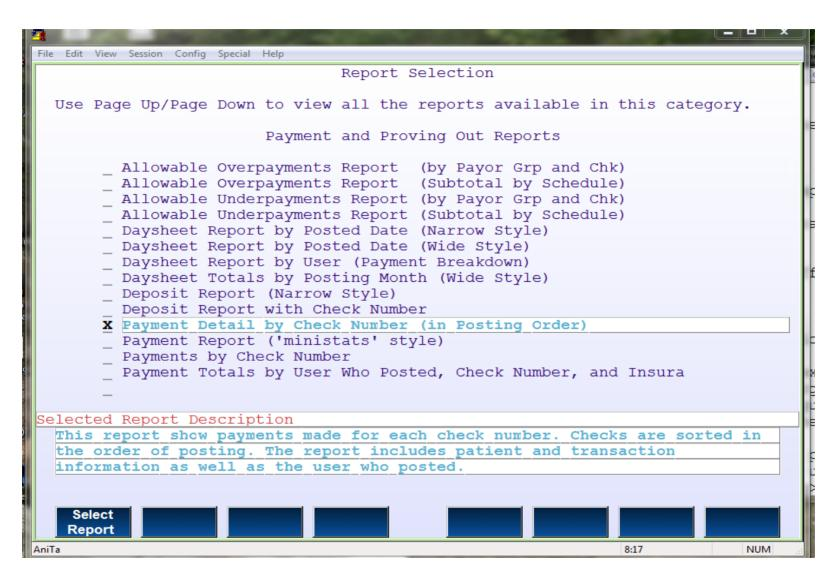


deposit

	X
File Edit View Session Config Special Help	
DEPOSIT SLIPS	Page 1 of 1
<u>_</u>	
For Posting Dates from: 06/25/14 to 06/25/14	
Send report to: Printer Report Width: Wide X Narrow	
Totals Only? No Subtotal through sort level: 2	
All Providers? Yes Page break through sort level: 0	
All Users? Yes Only items for date of posting? No	
All Locations? Yes Narrow: Show patient names? Yes	
All Payment Types? Yes *Omit relinks? Yes	
Sort By	
1. Class of Payment	
2. Type of Payment 3.	
4.	
5.	
6.	
Restricted to Transaction Dates from: to	
* Note: If proving out by provider "Omit relinks" should be set to	"No".
Generate	
Report	
AniTa 33:3	NUM



srs Payment Reports





ecsreports

EDI Reports - Listing A	II Report Type	es	
39 files are listed below.			Times Printed
25/2014			
Anthem Level 2 Status Report	ECS	3:15pm	0
ERA/EOB Report	ERA/EOB	2:45pm	0
Post-N-Track Claims Report	ECS	1:15pm	0
Emdeon File Status Report	ECS	12:30pm	0
PCC Daily Submission Summary	ECS	11:57am	0
ERA/EOB Report	ERA/EOB	11:15am	0
ERA/EOB Report	ERA/EOB	11:15am	0
Post-N-Track Claim Acknowledgment Report	ECS	11:15am	0
PCC Daily Submission Summary	ECS	9:50am	0
UHC Health Care Claim Acknowledgment Rep	ECS	9:45am	0
ERA/EOB Report	ERA/EOB	9:30am	0
PCC Daily Submission Summary	ECS	9:15am	0
ECS Batch Log	ECS	8:56am	0
preptags/tagsplit Bad Claims	ECS	8:55am	0
Eligibility Report	Eligibility	7:59am	0
UHC Health Care Claim Acknowledgment Rep		7:45am	0
Capario Daily Verification Report	ECS	7:16am	0
Capario Payor Response Report	ECS	7:16am	0
Availity Electronic Batch Report	ECS	5:47am	0
PCC Daily Submission Summary	ECS	1:30am	0
PCC Daily Submission Summary	ECS	1:00am	0
View Print Select	Essentl Searc	h Searc	h List By

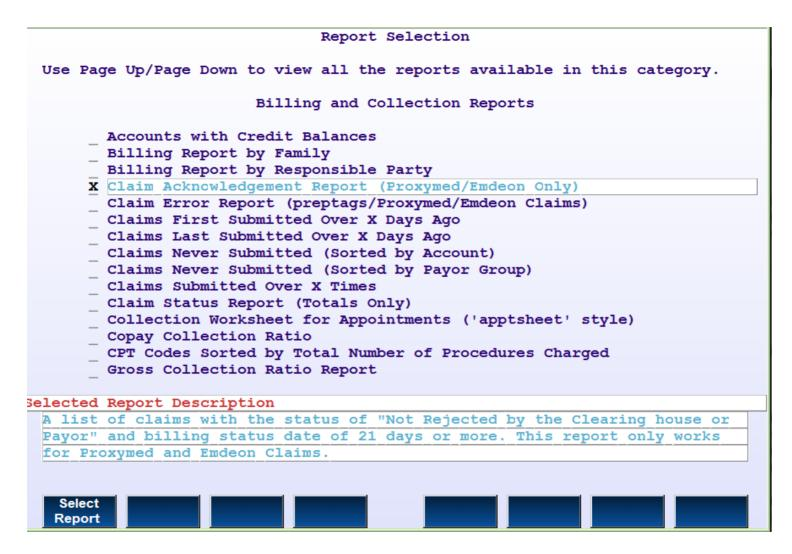


Weekly Reports

- Claim Reports
 - Error Message Reports
 - Unpaid acknowledged reports
 - Never or number of times submitted
- Collection Reports
 - Copay Collection Report
 - daysheet/deposit
 - Payment Reports
 - Appointment Status Report

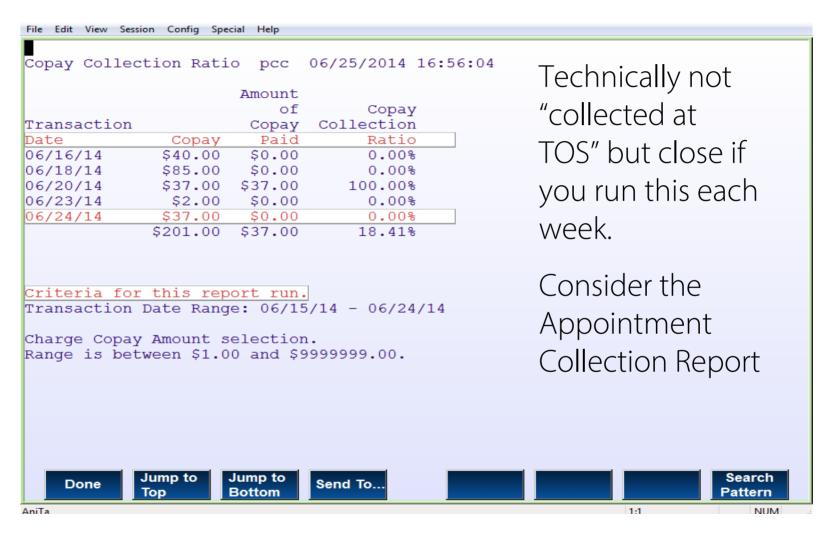


Billing & Collection Reports





Percent of Copays Collected





Appointment Totals by Status

Appointment Totals by Status	
Appt Current Status	Number of Appts
Chg Posted	358
Missed	8
Cancelled	52
Checked In	19
	437

- Missed about 4% (2012 PCC client data)
- Billed appointments are "Chg Posted"
- Identify missed appointment
- Rescheduled is a canceled appointment



Monthly Reports

- Financial indicators
 - Aging reports
 - Follow-up reports
 - Charges, payments, & adjustments
 - Allowables
- New patients
- Visit Reports
- Productivity Reports



Practice Vitals Dashboard



Dashboard Highlights

- Financial and clinical overview of your practice
- Also allows for more detailed analysis
- Customized for your practice
- Data is updated monthly
- Includes state, regional, and national pediatric benchmarks
- Benchmarks are based on PCC client pediatric data

