EHR Lab Configuration

Lauren Gluck Physician's Computer Company PCC Users' Conference July, 2013

HASCIANY CONTOLEX CONFANT Pediatric Software Just Got Smarter. Your Practice Just Got Healthier.

Goal of this Course

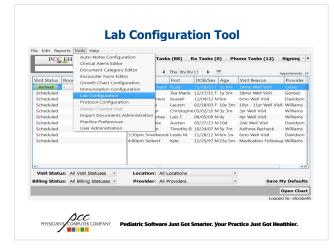
• Explore configuring discrete lab orders and discuss the benefits of using discrete lab tests. Configuring your lab tests helps you ensure that your lab data is tracked accurately and easily.

Lab Configuration Tool

PHYSICIANY COMPANY Pediatric Software Just Got Smarter. Your Practice Just Got Healthier.

- The Lab Configuration tool is located under the Tools menu in PCC EHR.
- The Lab Configuration tool is split into three sections:
 - Lab Orders: Lists all of the lab orders configured for your practice
 - Common Tests: Lists all of the discrete lab test codes, called LOINC codes, that can be used to configure the labs
 - Lab Facilities: Lists all of the lab facilities configured for your practice







Lab Configuration Tool

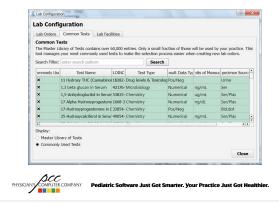
Lab Orders Vame / Type Default Lab Facility > Allery function Lab Order > Allery function Lab Order > Allery function Lab Order > ANN Lab Order > ANN Lab Order > ASO Lab Order > Billrubin total Lab Order > Billrubin total/direct Lab Order <	-
Allergy Identifies Allergy Identifies Anny Identifies	
 Amylase Lab Order ANA Lab Order ANA Lab Order Billinubin total Lab Order Billinubin total/direct Lab Order SG3 Lab Order 	
▶ ASO Lab Order ▶ Billrubin Lab Order ▶ Billrubin total Lab Order ▶ Billrubin total/direct Lab Order ▶ BMP Lab Order ▶ BMP Lab Order ▶ G3 Lab Order	
Billitubin Lab Order Billitubin total Lab Order Billitubin total/direct Lab Order Billot Outlure Lab Order Billot Outlure Lab Order Billot Direct Lab Order Billot Direct Lab Order BMP Lab Order BUN Lab Order G3 Lab Order	
Billingtin total Lab Order Billingtin total/direct Lab Order Billingtin total/direct Lab Order Billingtin total/direct Lab Order BMP Lab Order BMN Lab Order BUN Lab Order G3 Lab Order	
Billmultinition total/direct Lab Order > Blood Culture Lab Order > BMP Lab Order > BMN Lab Order > BUN Lab Order > G3 Lab Order	
BMP Lab Order > BUN Lab Order Use Appointment Location > C3 Lab Order Lab Order	
BUN Lab Order Use Appointment Location C3 Lab Order	
▶ C3 Lab Order	
▶ Calcium Lab Order	
▶ CBC Lab Order PCC Pediatric Test Associates (Doct	tor's Off
▶ CBC with Auto Diff Lab Order	
	••
Add Lab Order Add Snap Lab Order Delete Edit	Close

LOINC Codes

- LOINC stands for Logical Observation Identifiers Names and Codes.
- They were created to be a universal code system for identifying laboratory and clinical observations.
- There are over 30,000 LOINC codes, but PCC EHR contains a Commonly Used list with the top 2,000 codes used.
- Each test in a lab will have its own LOINC code. For example, if a Urinalysis tests 10 items, the lab order should be configured with 10 tests.
- LOINC codes are different from CPT codes for billing.

PHYSICIANY COMPUTER COMPANY Pediatric Software Just Got Smarter. Your Practice Just Got Healthier.

Common Tests in Lab Configuration

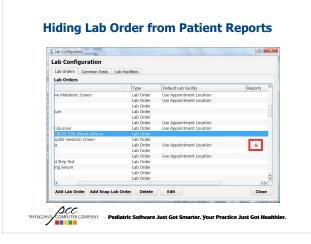


Lab Configuration Tool

- The Lab Configuration Tool also allows your practice to configure particular labs that you do not want to show on the Patient Visit Summary and the Health Information Summary.
- Setting this selection by default improves the efficiency of ordering the lab order because the option doesn't need to be changed each time the lab is ordered.
- The default setting also minimizes the risk of a sensitive lab printing on a patient report.

Lab Configuration	
Lab Orders Common Tests Lab Facilities	
Edit Lab Order	
Lab Order Name: GC/Chlamydia	
Default Lab Facility: select a lab facility	-
× Enable recording of Specimen Collection user, date and time	
"Include on Patient Reports" will be selected when this order is issued.	
Tests to Include (for manual result entry)	
select a lab test	-
	Save Cancel

Hiding Lab Order from Patient Reports





Configuring Discrete Lab Tests

- Before configuring your lab tests, choose which lab orders you want to configure. Once you have chosen the labs, choose the lab tests that will be associated with the lab order.
- Lab tests can be easily selected:
 - If you have a print out of lab results for that lab, use those results to help choose the codes. This allows you to ensure that you have the correct unit of measure, if the test is pos/neg and specimen source.
 - If you are able to use a test that is pos/neg for most tests within a lab, it will increase the efficiency of entering the results.



Configuring Discrete Lab Tests

- Entering a default reference range helps in two ways:
 - If the reference range is entered by default, the values won't need to be entered each time the lab results are entered.
 - Default reference ranges can help clinical staff determine the interpretation of the test.
- For larger labs, you can pick the top 5 tests that your practice really wants to track. This will reduce the amount of time it takes to enter the lab test results into the chart.




Configuring Discrete Lab Tests	Config	uring	Discrete	Lab '	Tests
--------------------------------	--------	-------	----------	-------	-------

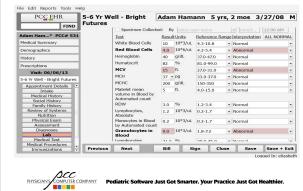
Lab Orders	Common Tests Lab Faciliti	es			
Lab Orders					
me			Туре	Default Lab Facility	
Bilirubin total			Lab Order		
Bilirubin total/	direct		Lab Order		
Blood Culture			Lab Order		
BMP			Lab Order		
BUN			Lab Order	Use Appointment Location	
23			Lab Order		
04			Lab Order		
Calcium			Lab Order		
IBC .			Lab Order	PCC Pediatric Test Associates (Do	
				ematocrit, MCV, MCH, MCHC, Platel	let mean vol
EBC with Auto	Diff		Lab Order Lab Order		
Chem 20 Chem 20 with			Lab Order Lab Order	Use Appointment Location Use Appointment Location	
Cholesterol	661		Lab Order Lab Order	Use Appointment Location	
CK (creatinine	(Lab Order	Use Appointment Location	
 CK (creatinine) 	kinasej		Lab Order		
		Delete	Edit		Close



Entering Default Reference Ranges







Discrete Lab Test in Visit Ribbon

Why should your office use discrete lab tests?

- For those practices applying for ARRA funding, there are Clinical Quality Measures (CQM) and Meaningful Use measures that are based on discrete lab tests:
 - CQM report 0002: Appropriate Testing for Children with Pharyngitis
 - In order for a patient to count in the numerator of this report, they need to have been screened for strep using one of the following LOINC codes: 11268-0, 17656-0, 18481-2, 31971-5, 49610-9, 5036-9, 626-2, 6556-5, 6558-1, 6559-9.
 - · Code 6556-5 is the most commonly used Rapid Strep LOINC code.
 - DOMPTIE COMPANY Pediatric Software Just Got Smarter. Your Practice Just Got H

Why should your office use discrete lab tests?

- For those practices applying for ARRA funding, there are Clinical Quality Measures (CQM) and Meaningful Use measures that are based on discrete lab tests:
 - The Meaningful Use measure: Incorporate Lab Test Results as Structured Data only looks at lab orders configured with discrete tests. If a lab is a generic lab and doesn't have any tests, the meaningful use report will not count that lab at all on the report.
 - This measure is currently an additional measure, but under the 2014 ARRA2 guidelines, incorporating lab test results as structured data will be required for 55% of lab results.
 - The meaningful use report looks at all of the lab tests that are ordered. For example, if you order a Urinalysis lab with 10 tests, the meaningful use report will show 10 in the denominator. PCC

Pediatric Software Just Got Smarter. Your Practice Just Got Healthier.

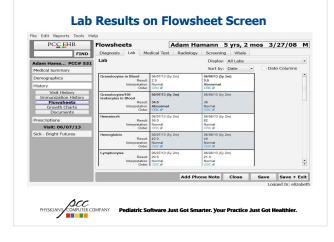
Why should your office use discrete lab tests?

- · The Flowsheet screen in the patient's History information tracks any labs ordered for the patient, both generic labs and discrete labs. However, if you have a lab that is configured with discrete tests, your practice can track specific elements of the lab over time.
- If you have a generic lab that has been scanned into the EHR and the note on the lab says "See attached scan" clinical staff looking at that lab will have to open the scanned document to see the results.



COMPUTER

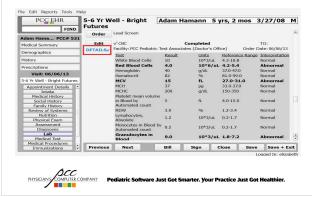
PHYSICIANY COMPUTER COMPANY Pediatric Software Just Got Smarter. Your Practice Just Got Healthier.



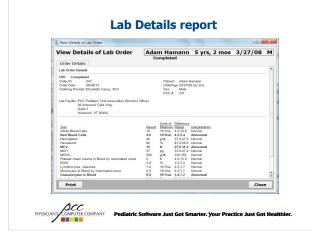


Why should your office use discrete lab tests?

- The Lab Details report will show a complete record of the lab result. The report will also show information about the patient and the lab facility that performed the lab.
- If the patient or a specialist needs a copy of the lab results, the Lab Details report can be printed.
- · Discrete lab test results will also appear on the Health Information Summary and the Patient Visit Summary, unless that lab has been hidden from patient reports.



Accessing the Lab Details report





Why should your office use discrete lab tests?

- Lab results that are entered directly into the EHR using discrete tests are labs that do not need to be scanned into PCC EHR. This will decrease the amount of scanning for the clinical staff.
- For labs that have only been configured to display a few tests (for example, 5 results of a CBC), these labs may still need to be scanned into the computer, depending on your workflow.

PHYSICIANY COMPANY Pediatric Software Just Got Smarter. Your Practice Just Got Healthier.

On-line Resources

 PCC EHR on-line documentation and videos at: http://learn.pcc.com

PHYSICIANS COMPUTER COMPANY Pediatric Software Just Got Smarter. Your Practice Just Got Healthier.